# RF5

# RED ROCK FINANCIAL SERVICES

# ACME HOA

Month Ending: Saturday, December 31, 2022 The following is a summary of your collection data: Collected for Current Year: \$58,822.15 Accounts in Collection: 10 Collected in Past 12 Months: \$58,822.15 Total Delinguent Amount: \$14,614.28

ph **702-932-6887** rrfs.com The nation's leader in collection services



#### **ACME HOA**

\* Updated as of: 1/3/2023 10:27:09

#### **12 MONTH ROLLING COLLECTED** Assessment Delinguency % \$ Collected Total: \$58,822.15 0.5 % \$12,000 Date Amount \$11,000 January 2022 \$2,338.52 \$10,000 February 2022 \$3,047.06 0.4 % \$ 9,000 \$1,017.00 March 2022 \$ 8,000 April 2022 \$5,187.00 0.3 % \$7,000 May 2022 \$3,439.44 \$6,000 \$4,832.25 June 2022 \$ 5,000 0.2 % July 2022 \$9,211.19 \$ 4,000 August 2022 \$2,923.61 \$3,000 0.1 % September 2022 \$1,727.00 \$ 2,000 <u>\$5,716.32</u> October 2022 \$1,000 \$8,040.89 November 2022 0.0 % \$0 Apr 22 Jun 22 Oct 22 Nov 22 Dec Feb 22 Mar 22 May 22 Jul 22 Aug 22 Sep 22 December 2022 \$11,341.87 22

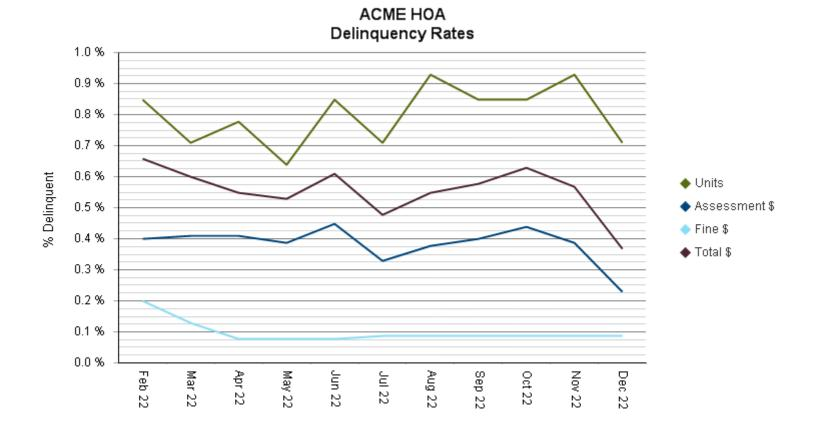
Click here to enlarge



### **ACME HOA**

#### \* Updated as of: 1/3/2023 10:27:10

#### DELINQUENCY RATES



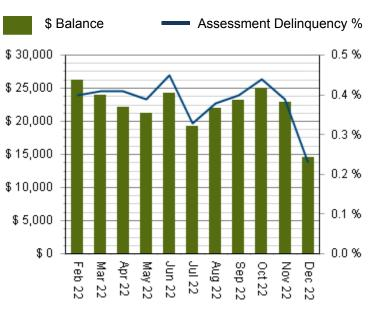
© RED ROCK FINANCIAL SERVICES 770 E Warm Springs Road #320 Las Vegas, NV 89119-4317 Phone:(702) 932-6887 Red Rock Financial Services is a debt collector and is attempting to collect a debt. Any information obtained will be used for that purpose.

## **REFS** RED ROCK FINANCIAL SERVICES

## ACME HOA

\* Updated as of: 1/3/2023 10:27:10

#### Delinquent (Accounts in Collection)



| # of Accounts: | 7 | Total: \$      | 16,013.28         |
|----------------|---|----------------|-------------------|
| Address        |   | <u>Account</u> | <b>Balance</b>    |
| Fake Street    |   | 838879         | <u>\$2,050.00</u> |
| Fake Street    |   | 840996         | <u>\$2,180.00</u> |
| Fake Street    |   | 840708         | <u>\$2,204.28</u> |
| Fake Street    |   | 838876         | <u>\$1,500.00</u> |
| Fake Street    |   | 840709         | <u>\$4,549.00</u> |
| Fake Street    |   | 840110         | <u>\$1,154.00</u> |
| Fake Street    |   | 840248         | <u>\$2,376.00</u> |

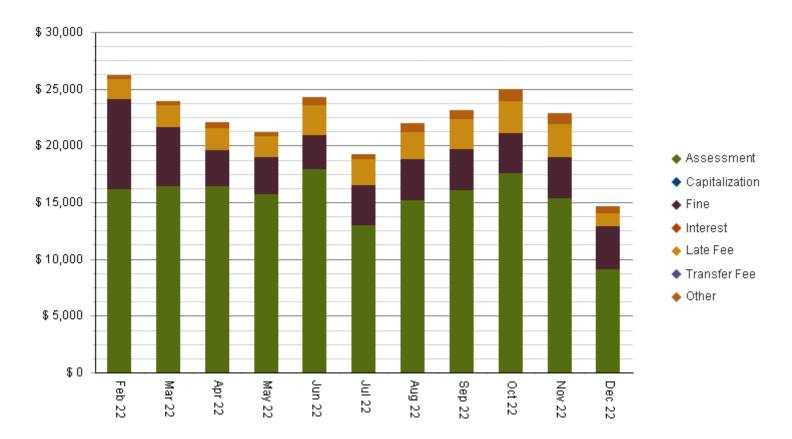
Click here to enlarge



## **ACME HOA**

#### \* Updated as of: 1/3/2023 10:27:10

#### DELINQUENCY BY CATEGORY





\* Updated as of: 1/3/2023 10:27:10

### **ACME HOA**

#### DELINQUENCY COMPARISON BY PEER GROUP



ACME HOA Delinquency Comparison by Peer Group



\$11,341.87

Amount

\$1,024.10

\$1,535.00

\$1,572.00

\$4,301.23

\$2,909.54

## **ACME HOA**

\* Updated as of: 1/3/2023 10:27:11

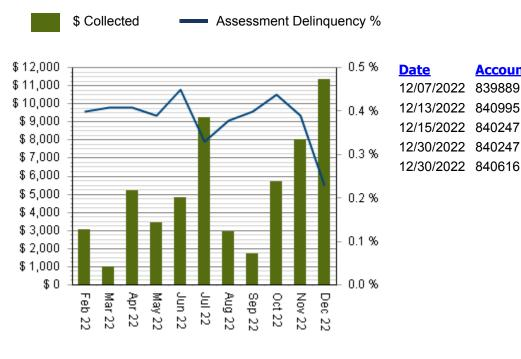
Total:

**Address** 

Fake Street, Demo,

**Account** 

#### **COLLECTED FOR December 2022**



Click here to enlarge