

RED ROCK FINANCIAL SERVICES

ACME HOA

Month Ending: Tuesday, February 28, 2023

The following is a summary of your collection data:

Collected for Current Year: \$4,940.55

Accounts in Collection: 6

Collected in Past 12 Months: \$58,377.12

Total Delinquent Amount: \$13,820.99

ph **702-932-6887** rrfs.com

The nation's leader in collection services



ACME HOA * Updated as of: 3/1/2023 9:00:36

12 MONTH ROLLING COLLECTED

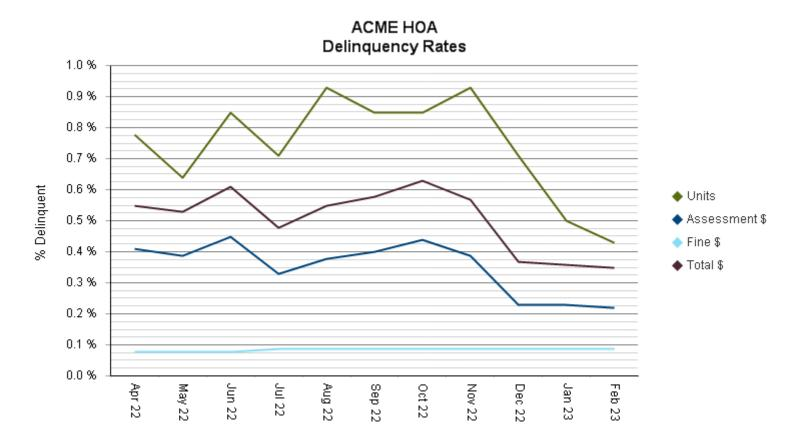


Click here to enlarge



ACME HOA * Updated as of: 3/1/2023 9:00:36

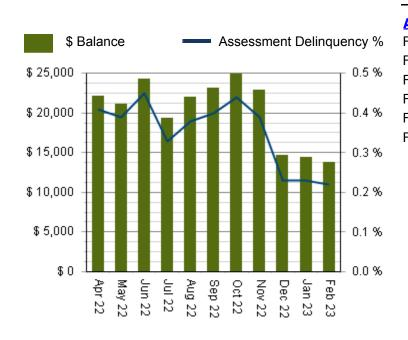
DELINQUENCY RATES





* Updated as of: 3/1/2023 9:00:36

Delinquent (Accounts in Collection)



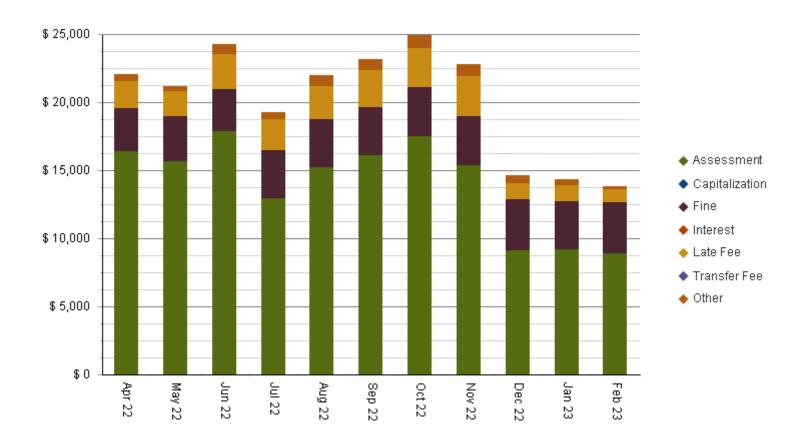
# of Accounts:	6	Total: \$14,883.99	
<u>Address</u>		Account	<u>Balance</u>
Fake Street		838879	\$2,050.00
Fake Street		840996	<u>\$2,373.69</u>
Fake Street		841386	<u>\$1,317.00</u>
Fake Street		838876	<u>\$1,500.00</u>
Fake Street		840709	\$4,682.30
Fake Street		840248	<u>\$2,961.00</u>

Click here to enlarge



ACME HOA * Updated as of: 3/1/2023 9:00:36

DELINQUENCY BY CATEGORY





* Updated as of: 3/1/2023 9:00:37

DELINQUENCY COMPARISON BY PEER GROUP

0.0 %

Apr 22

May 22

Jun 22

Jul 22

ACME HOA Delinquency Comparison by Peer Group 2.0 % 1.8 % 1.6 % 1.4 % Active Adult 1.2 % % Delinquent Condo 1.0 % High Rise 0.8 % Single Family ACME HOA 0.6 % 0.4 % 0.2 %

Dec 22

Feb 23

Jan 23

Aug 22

Sep 22

Oct 22

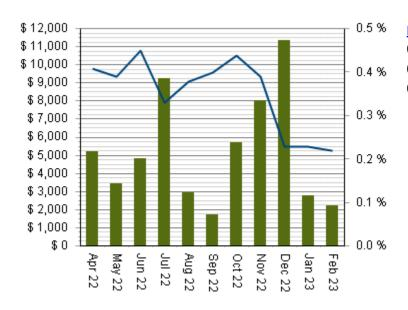
Nov 22



* Updated as of: 3/1/2023 9:00:37 AM

COLLECTED FOR February 2023





<u>Date</u>	Account	<u>Address</u>	<u>Amount</u>
02/02/2023	840110	Fake Street, Demo,	\$1,355.59
02/07/2023	840709	Fake Street, Demo,	<u>\$339.70</u>
02/28/2023	840996	Fake Street, Demo,	<u>\$501.31</u>

Click here to enlarge