

# RED ROCK FINANCIAL SERVICES

# **ACME HOA**

Month Ending: Thursday, November 30, 2023

The following is a summary of your collection data:

Collected for Current Year: \$43,092.42

Accounts in Collection: 13

Collected in Past 12 Months: \$54,434.29

Total Delinquent Amount: \$20,507.00

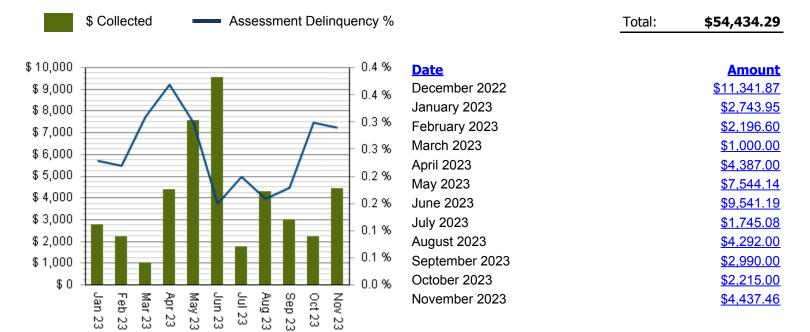
ph **702-932-6887** rrfs.com

The nation's leader in collection services



\* Updated as of: 12/1/2023 11:17:10

#### 12 MONTH ROLLING COLLECTED



Click here to enlarge



**ACME HOA** \* Updated as of: 12/1/2023 11:17:10

### **DELINQUENCY RATES**

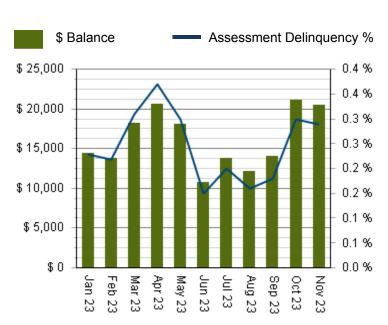
# ACME HOA Delinquency Rates





\* Updated as of: 12/1/2023 11:17:11

## Delinquent (Accounts in Collection)



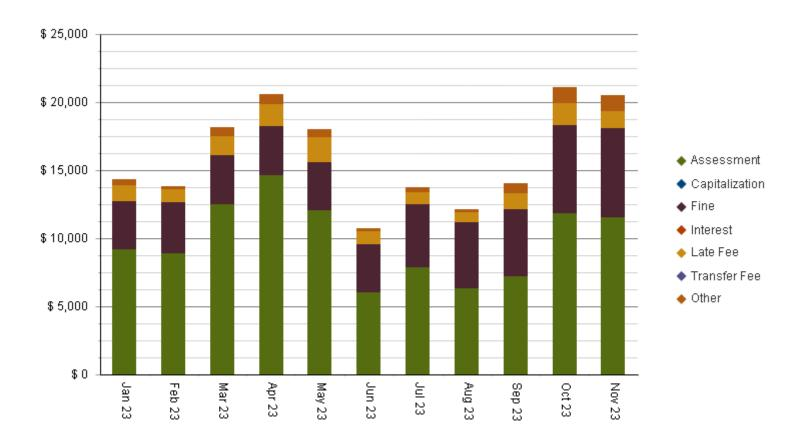
# of Accounts:	13	Total: \$	22,578.00
<u>Address</u>		Account	<b>Balance</b>
Fake Street		842926	<u>\$1,400.00</u>
Fake Street		838879	<u>\$2,050.00</u>
Fake Street		843564	<u>\$2,130.00</u>
Fake Street		843519	<u>\$2,260.00</u>
Fake Street		843167	<u>\$2,080.00</u>
Fake Street		843565	<u>\$1,719.00</u>
Fake Street		843475	<u>\$1,575.00</u>
Fake Street		843145	<u>\$1,943.00</u>
Fake Street		842697	<u>\$2,341.00</u>
Fake Street		842699	<u>\$25.00</u>
Fake Street		838876	<u>\$1,500.00</u>
Fake Street		843626	<u>\$1,625.00</u>
Fake Street		843489	\$1,930.00

Click here to enlarge



\* Updated as of: 12/1/2023 11:17:11

### **DELINQUENCY BY CATEGORY**

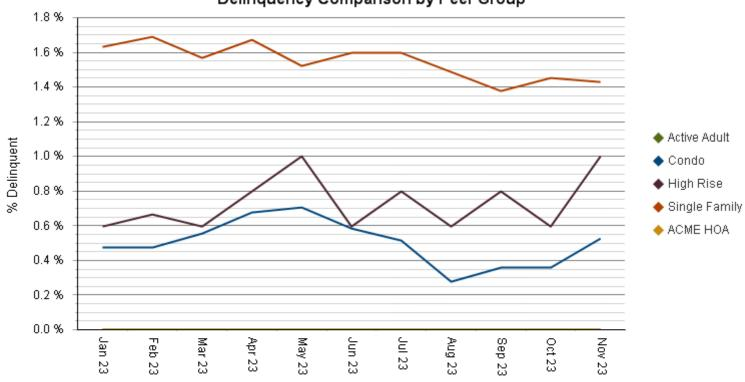




**ACME HOA** \* Updated as of: 12/1/2023 11:17:11

### **DELINQUENCY COMPARISON BY PEER GROUP**

# ACME HOA Delinquency Comparison by Peer Group

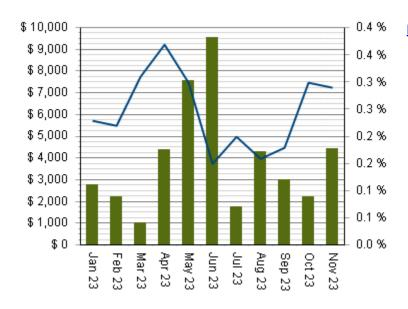




**ACME HOA** \* Updated as of: 12/1/2023 11:17:11

### **COLLECTED FOR November 2023**

\$ Collected — Assessment Delinquency % Total: \$4,437.46



<u>Date</u>	<b>Account</b>	<u>Address</u>	<u>Amount</u>
11/15/2023	841664	Fake Street, Demo,	<u>\$1,798.72</u>
11/22/2023	842699	Fake Street, Demo,	<u>\$2,638.74</u>

Click here to enlarge