

RED ROCK FINANCIAL SERVICES

ACME HOA

Month Ending: Friday, June 30, 2023

The following is a summary of your collection data:

Collected for Current Year: \$27,412.88

Accounts in Collection: 8

Collected in Past 12 Months: \$66,373.76

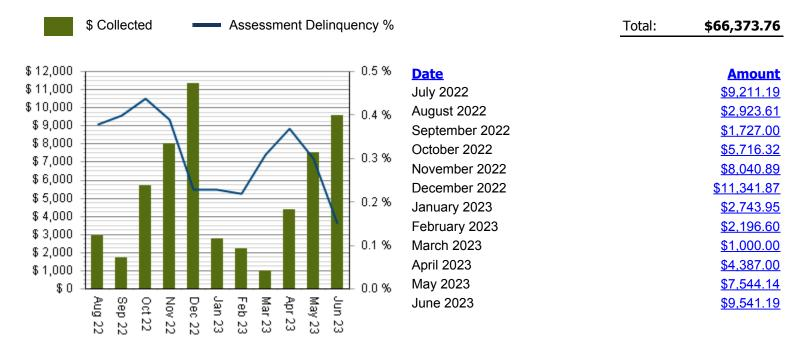
Total Delinquent Amount: \$10,705.58

ph **702-932-6887** rrfs.com

The nation's leader in collection services



12 MONTH ROLLING COLLECTED



Click here to enlarge

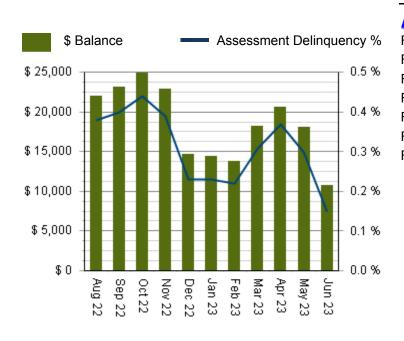


DELINQUENCY RATES

ACME HOA Delinquency Rates 1.0 % 0.9 % 0.8 % 0.7 % 0.6 % % Delinquent Units 0.5 % Assessment \$ Fine \$ 0.4 % ◆ Total \$ 0.3 % 0.2 % 0.1 % 0.0 % Sep 22 Jun 23 Aug 22 Dec 22 Apr 23 Oct 22 Nov 22 Jan 23 Feb 23 May 23



Delinquent (Accounts in Collection)

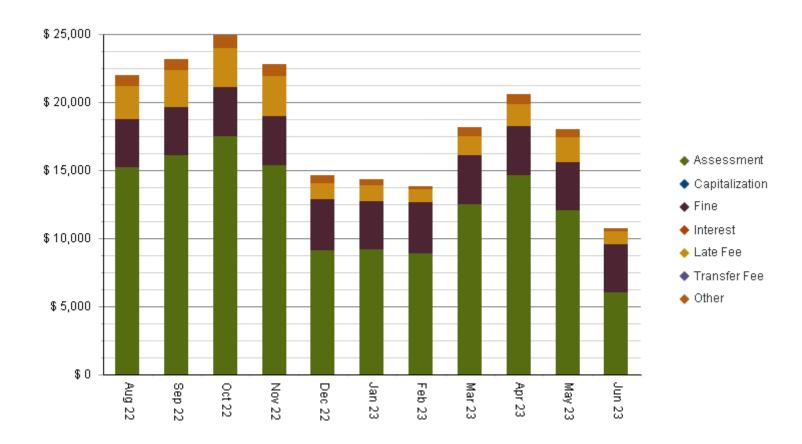


# of Accounts:	 lotal: \$	311,713.58
<u>Address</u>	Account	Balance
Fake Street	838879	\$2,050.00
Fake Street	840996	<u>\$25.00</u>
Fake Street	841386	<u>\$2,288.78</u>
Fake Street	842316	<u>\$755.08</u>
Fake Street	838876	<u>\$1,500.00</u>
Fake Street	841664	<u>\$2,597.72</u>
Fake Street	842124	\$2,497.00

Click here to enlarge



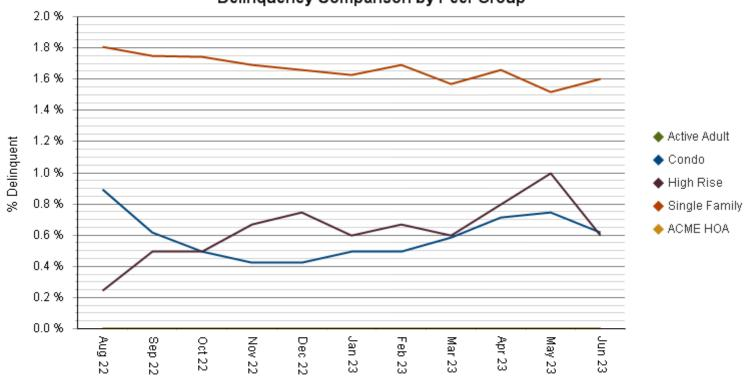
DELINQUENCY BY CATEGORY





DELINQUENCY COMPARISON BY PEER GROUP

ACME HOA Delinquency Comparison by Peer Group

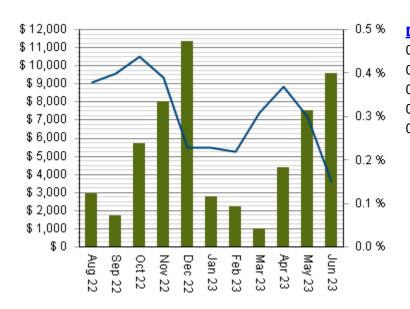




* Updated as of: 7/3/2023 1:43:50 PM

COLLECTED FOR June 2023





<u>Date</u>	Account	<u>Address</u>	<u>Amount</u>
06/13/2023	840709	Fake Street, Demo,	\$2,029.30
06/13/2023	842316	Fake Street, Demo,	\$1,062.92
06/15/2023	841664	Fake Street, Demo,	<u>\$211.28</u>
06/20/2023	840996	Fake Street, Demo,	\$3,453.69
06/23/2023	841661	Fake Street, Demo,	\$2,784.00

Click here to enlarge